



Denture Care

Staff training module for care staff working within Residential Aged Care





Denture Care

- All Dentures should be **labelled** with the individuals name
- This can be done at laboratory when the appliance is manufactured
- Or by using a denture marking kit





Denture Care


- Inspect dentures and **report any cracks or chips** to the Facility Care Staff, the Facility, Senior Smiles Oral Health Practitioner, a dentist or Prosthetist
- Dentures should be **removed at night**
- Dentures should be soaked in water or products for soaking dentures
- Dentures should be **stored safely** so they are NOT throw out by mistake





Cleaning Dentures

- 1. Place washer or water in basin to avoid breakages
- 2. Use **denture paste or soap** and warm water
 - **DO NOT** use toothpaste
- 3. Use an appliance brush, or nail brush to gently scrub the denture
- 4. Hold dentures correctly over basin (see additional slides)







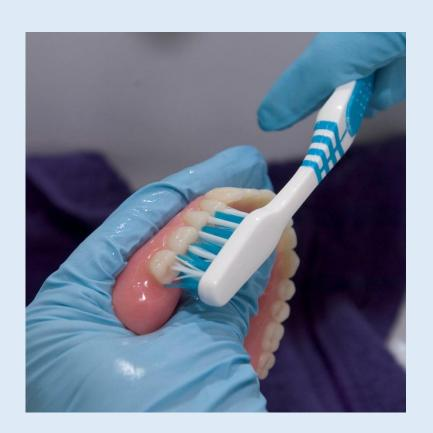
Cleaning Dentures

NB: If patient has a fungal infection (e.g. thrush), dentures should be cleaned and soaked in an antimicrobial solution such as Chlorhexidine





Brushing Dentures - Upper





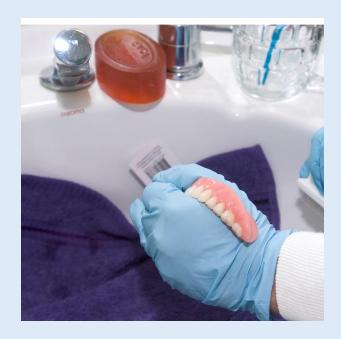
Execute hand hygiene and apply gloves Hold upper dentures securely in the palm of you hand to avoid them slipping





Brushing Dentures - Lower





Lower dentures can be securely supported between your thumb and index finger to avoid breakages





Brushing Dentures - Partial





Partial dentures should be supported securely.

Be careful when cleaning abutment wires as bending them will effect the fit of the denture





Removing Tarter from Dentures

- Remove tarter on dentures by soaking in white vinegar for a few hours
- Scrub denture with a nailbrush, or appliance brush

(Don't over use the brush because scratches can occur and thus damage the denture)



Dr Mark's Hygenie

 Clean almost any removable dental appliance in a minute with Dr Mark's HyGenie (when paired with Dr Mark's DentalFresh). Then, store and protect your appliance for later use. Dr Mark's HyGenie is easy to use and is self-cleaning and self-drying, just like your toothbrush. You can also personalise your Dr Mark's HyGenie by adding your initials on the logo badge.

Designed in Australia.

- INCLUDES
- Dr Mark's HyGenie device, reusable soaking bath / travel pack and complete user instructions







References

https://www.dentalrescue.com.au/

https://www.mydenturecare.com/en-au/our-products/denture-cleansers/?gclid=EAIaIQobChMItZHg1tqz6wIVhX4rCh3uuwwrEAAYASAAEgJITPD_BwE&gclsrc=aw.ds

https://drmarkshygenie.com/appliances/dentures?gclid=EAIaIQobChMIoffCtduz6wIVgQsrCh1HyQAaEAAYAiAAEgLY_fD_BwE

https://www.dentalhealth.org/denture-cleaning

https://www.colgate.com/en-us/oral-health/cosmetic-dentistry/dentures/how-to-clean-dentures-to-avoid-bacteria-buildup-1015